9M15 Results Presentation

4 November 2015





DISCLAIMER

This document has been prepared by CTT – Correios de Portugal, S.A. (the "Company" or "CTT") exclusively for use during the presentation of the results of the third quarter and the first nine months of 2015. As a consequence thereof, this document may not be disclosed or published, nor used by any other person or entity, for any other reason or purpose without the express and prior written consent of CTT. This document (i) may contain summarised information and be subject to amendments and supplements, and (ii) the information contained herein has not been verified, reviewed nor audited by any of the Company's advisors or auditors. Except as required by applicable law, CTT does not undertake any obligation to publicly update or revise any of the information contained in this document. Consequently, the Company does not assume liability for this document if it is used for a purpose other than the above. No express or implied representation, warranty or undertaking is made as to, and no reliance shall be placed on, the accuracy, completeness or correctness of the information or the opinions or statements expressed herein. Neither the Company nor its subsidiaries, affiliates, directors, employees or advisors assume liability of any kind, whether for negligence or any other reason, for any damage or loss arising from any use of this document or its contents. Neither this document nor any part of it constitutes a contract, nor may it be used for incorporation into or construction of any contract or agreement.

This document has an informative nature and does not constitute, nor must it be interpreted as, an offer to sell, issue, exchange or buy any financial instruments (namely any securities issued by CTT or by any of its subsidiaries or affiliates), nor a solicitation of any kind by CTT, its subsidiaries or affiliates. Distribution of this document in certain jurisdictions may be prohibited, and recipients into whose possession this document comes shall be solely responsible for informing themselves about, and observing any such restrictions. Moreover, the recipients of this document are invited and advised to consult the public information disclosed by CTT on its website (www.ctt.pt) as well as on the Portuguese Securities Exchange Commission's website (www.cmvm.pt). In particular, the contents of this presentation shall be read and understood in light of the financial information disclosed by CTT, through such means, which prevail in regard to any data presented in this document. By attending the meeting where this presentation is made and reading this document, you agree to be bound by the foregoing restrictions.

FORWARD-LOOKING STATEMENTS

This presentation contains forward-looking statements. All the statements herein which are not historical facts, including, but not limited to, statements expressing our current opinion or, as applicable, those of our directors regarding the financial performance, the business strategy, the management plans and objectives concerning future operations and investments are forward-looking statements. Statements that include the words "expects", "estimates", "foresees", "predicts", "intends", "plans", "believes", "anticipates", "will", "targets", "may", "would", "could", "continues" and similar statements of a future or forward-looking nature identify forward-looking statements.

All forward-looking statements included herein involve known and unknown risks and uncertainties. Accordingly, there are or will be important factors that could cause our actual results, performance or achievements to differ materially from those indicated in these statements. Any forward-looking statements in this document reflect our current views with respect to future events and are subject to these and other risks, uncertainties and assumptions relating to the results of our operations, growth strategy and liquidity, and the wider environment (specifically, market developments, investment opportunities and regulatory conditions).

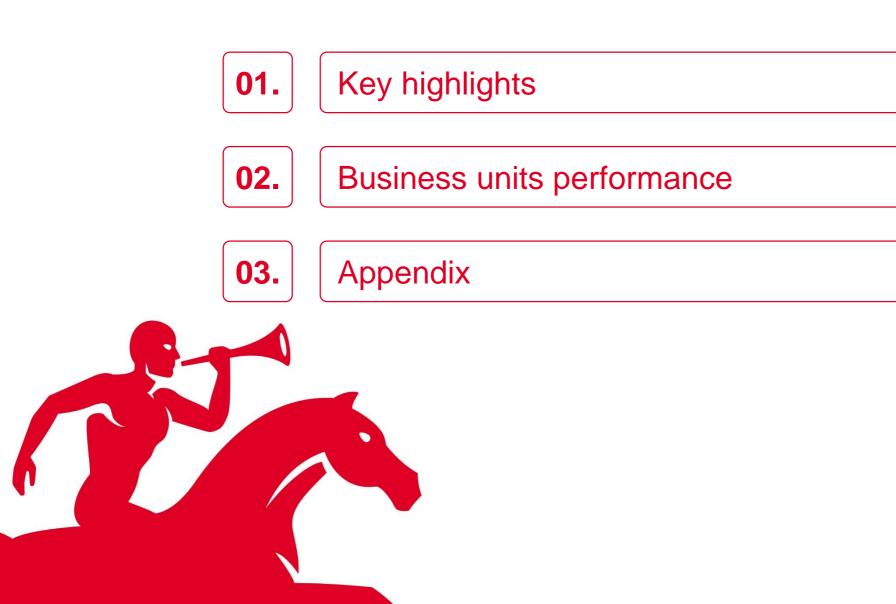
Although CTT believes that the assumptions beyond such forward-looking statements are reasonable when made, any third parties are cautioned that forward-looking information and statements are subject to various risks and uncertainties, many of which are difficult to predict and generally beyond the control of CTT, what could cause the models, objectives, plans, estimates and/or projections to be materially reviewed and/or actual results and developments to differ materially from those expressed in, or implied or projected by, the forward-looking information and statements.

Forward-looking statements (in particular, the objectives, estimates and projections as well as the corresponding assumptions) do neither represent a commitment regarding the models and plans to be implemented, nor are they guarantees of future performance, nor have they been reviewed by the auditors of CTT. You are cautioned not to place undue reliance on the forward-looking statements herein.

All forward-looking statements included herein speak only as at the date of this presentation. Except as required by applicable law, CTT does not undertake any obligation to publicly update or revise any forward-looking statements, whether as a result of new information, future events or otherwise.

Agenda





Postal Bank project costs impacting the financial indicators



Financial and operational performance

€ million, except when indicated otherwise

		☐ Including Post	al Bank project	Excluding Postal Bank project (like-for-like) ⁵		
Financial indicators:	9M14	9M15	Δ%	9M15	Δ%	
Reported revenues	530.9	538.1	+1.3%	538.1	+1.3%	
Reported operating costs ¹	429.3	440.7	+2.6%	433.1	+0.9%	
Reported EBITDA	101.6	97.4	-4.1%	105.0	+3.3%	
Recurring EBITDA ²	101.7	104.8	+3.0%	107.6	+5.8%	
Reported net profit	52.6	50.6	-3.8%	56.3 ⁴	+6.9%	
Recurring net profit ³	55.7	59.8	+7.5%	61.8	+11.1%	

Metric	Addressed mail (m items)	Unaddressed mail (m items)	Parcels volumes (m items)	Savings flows (€bn) ⁶
9M15 volumes	611.2	344.9	20.7	4.4
9M15 vs. 9M14	-3.1%	-6.9%	+4.6%	-13.2%

¹ Excluding amortisation, depreciation, provisions and impairment losses.

² Excluding non-recurring revenues of €3.0m in 9M14 and non-recurring operating costs affecting EBITDA of €3.1m in 9M14 and €7.4m in 9M15, €4.8m of the latter related to Postal Bank project setup costs.

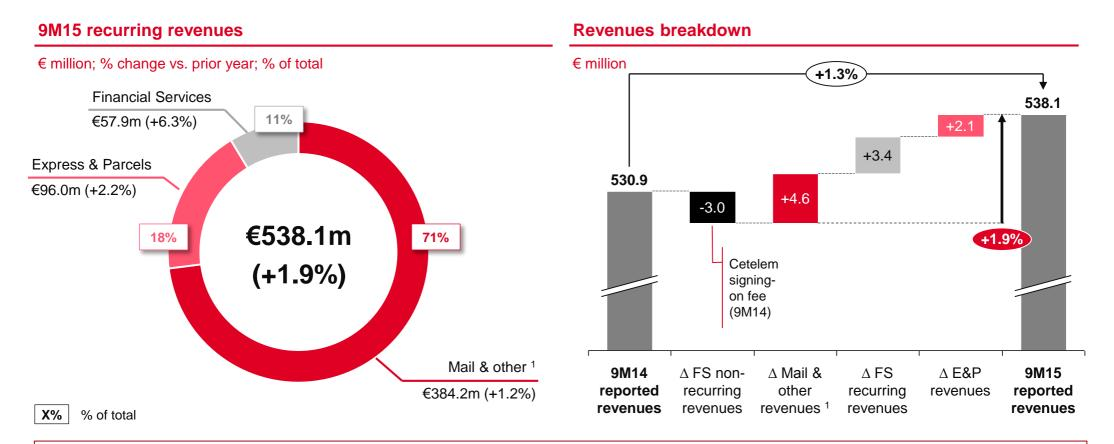
³ Excluding non-recurring revenues of €3.0m in 9M14 and non-recurring costs affecting EBIT of €6.1m in 9M14 and €7.7m in 9M15, €4.8m of the latter related to the Postal Bank project set-up costs. Considers a theoretical (nominal) tax rate (28.43%).

⁴ Considers the corporate tax rate of Banco CTT and the effective tax rate of the period at CTT.

⁵ Postal Bank project operating costs booked in the Financial Services business unit.

⁶ Amount of savings and insurance placements and redemptions.

Revenues grow by 1.9% on a recurring basis, with positive contributions from all businesses



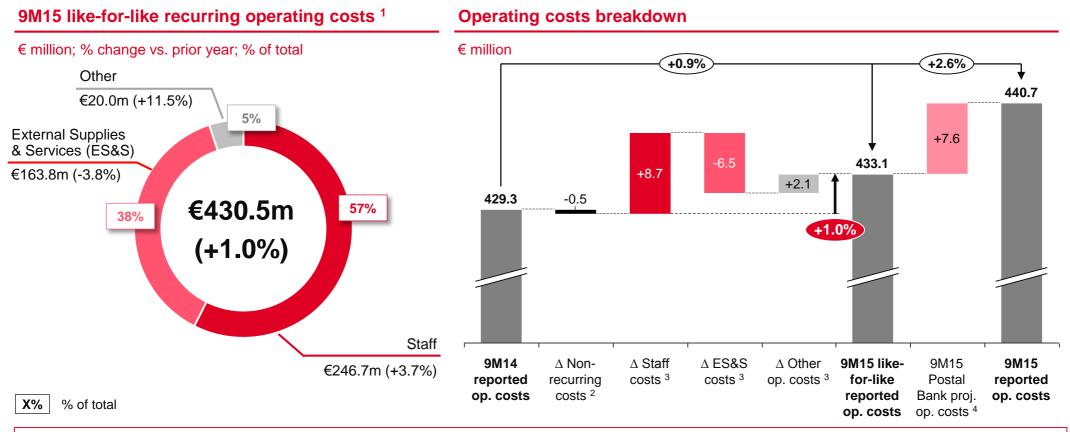
- Financial Services continue to benefit from the strong growth in savings inflows in 1Q15 and the competitiveness of its offer
- E&P revenues still growing below volumes growth in Portugal due to lower pricing in the B2C segment and still impacted by the restructuring in Spain
- Growth in revenues supported also by MoU with Altice (+€2.9m impact in 9M15)

Mail revenues growth driven by discounts / pricing update in 1Q15 and by lower than expected addressed mail volumes decline

¹ Including income related to CTT Central Structure and Intragroup Eliminations amounting to -€21.3m in 9M14 and -€26.9m in 9M15.

Operating costs increase as Postal Bank project spending ramps-up





- Staff costs increase mainly due to the reintroduction of variable remuneration as a recurring cost (+€6.7m estimate in 9M15, not in 9M14 accounts)
- ES&S costs decrease mainly due to lower outsourcing costs as a result of the revised IT and communication services contract (-€11.1m in 9M15), partially off-set by an increase in transportation costs in Spain (+€3.2m) and by an increase in costs with foreign operators (+€2.7m)

The recurring cost base supporting the revenues increases by only 1.0%

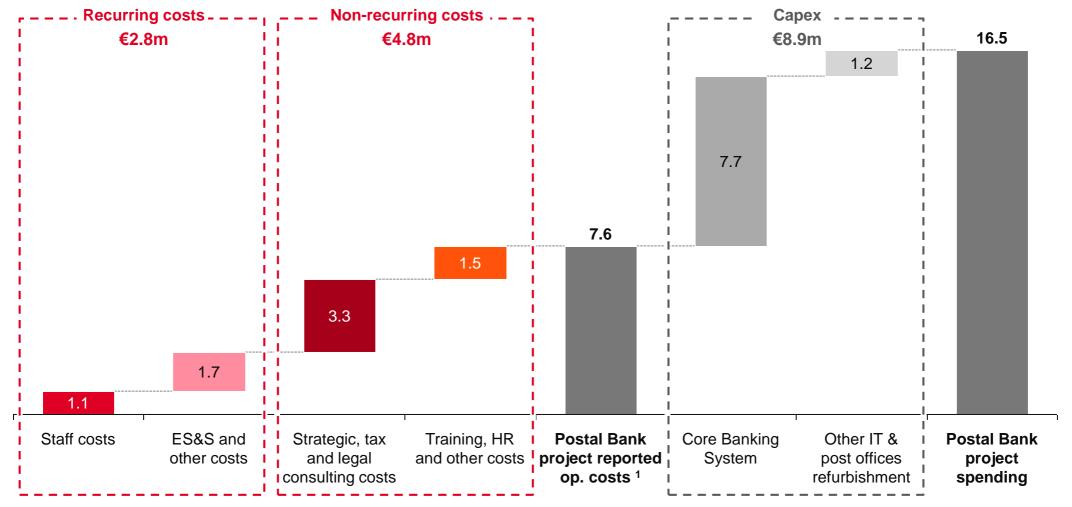
- ¹ Excluding amortisation, depreciation, provisions, impairment losses and non-recurring operating costs of €3.1m in 9M14, €2.6m in 9M15, and all Postal Bank project operating costs.
- ² Excluding Postal Bank project set-up costs. Total non-recurring operating costs: €3.1m in 9M14 and €7.4m in 9M15, €4.8m of the latter related to Postal Bank project set-up costs.
- ³ Excluding Banco CTT recurring operating costs: €2.8m in 9M15.
- ⁴ Booked in the Financial Services business unit.

Postal Bank project spending ramps-up as launch date approaches



Postal Bank project spending

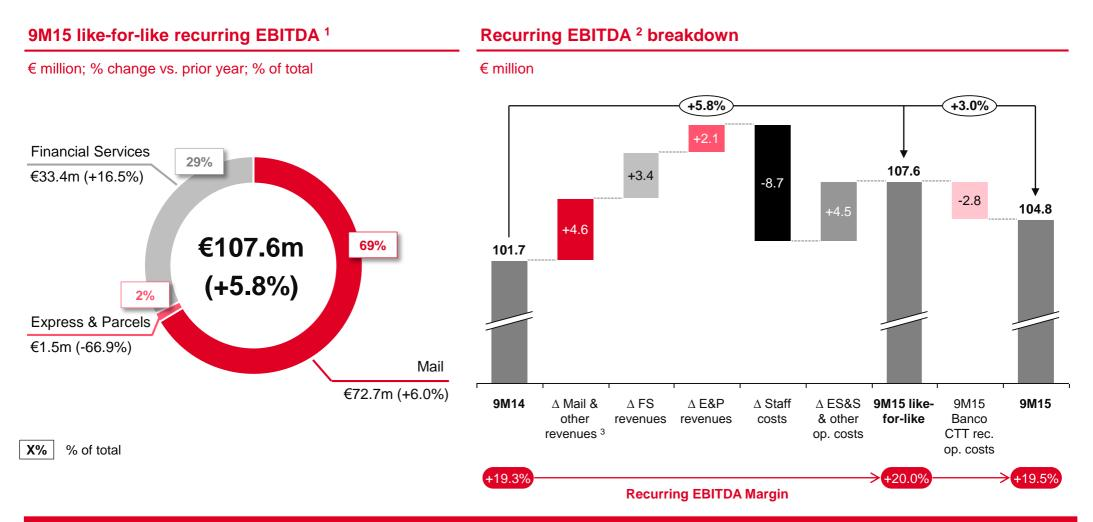
€ million



YTD Postal Bank project spending (€16.5m Capex & Opex) within management estimates (€30m for 2015)

Growth in FS revenues and Mail efficiency drive recurring EBITDA margin up by 20 bps





Like-for-like recurring EBITDA (excluding Postal Bank project) grows by 5.8% but variable remuneration (introduced as recurring in 2015) is affecting EBITDA growth

¹ Excluding amortisation, depreciation, provisions, impairment losses, non-recurring revenues of €3.0m in 9M14 and non-recurring operating costs of €3.1m in 9M14, €2.6m in 9M15 and all Postal Bank project operating costs.

² Excluding total non-recurring revenues of €3.0m in 9M14 and non-recurring operating costs affecting EBITDA of €3.1m in 9M14 and €7.7m in 9M15.

³ Including income related to CTT Central Structure and Intragroup Eliminations amounting to -€21.3m in 9M14 and -€26.9m in 9M15.

Strong 3Q15 adjusted operating FCF generation, supported also by €15m Altice payment 4



Cash flow

€ million

		Reported			Adjusted ¹		 Accounts receivable
	9M14	9M15	Δ %	9M14	9M15	Δ %	reduction in 3Q15 (€15.8m) ■ €9.0m variable
From operating activities	207.4	52.2	-74.9%	68.9	72.1	+4.6% -	remuneration paid in 1H15
From investing activities	4.4	-20.6	N/A	4.4	-20.6	N/A	 €15m Altice / PT Portugal payment received in 3Q15
Of which: Capex payments	-4.6	-22.9	N/A	-4.6	-22.9	N/A -	 Capex payments presented in this table
Operating free cash flow	211.8	31.6	-85.1%	73.3	51.5	-29.7%	 Accounting Capex was €5.1m in 9M14 and
From financing activities	-59.5	-66.1	+11.1%	-59.5	-66.1	+11.1%	€15.5m in 9M15, with €8.9m of the latter associated with the
Of which: Dividends	-60.0	-69.8	+16.3%	-60.0	-69.8	+16.3%	Postal Bank project (€7.7m related to the Core Banking System)
Net change in cash ²	151.6	-34.5	-122.7%	13.1	-14.5	-210.6%	
Cash at the end of the period	696.5	630.1	-9.5%	250.0	264.4	+5.8%	

Reported and adjusted (own) cash remains at high levels

¹ Cash flow from operating activities excluding changes in net Financial Services payables of +€138.5m (from Dec-13 to Sep-14) and -€19.9m (from Dec-14 to Sep-15). Cash at the end of the period excluding net Financial Services payables of €446.6m (Sep-14) and €365.7m (Sep-15).

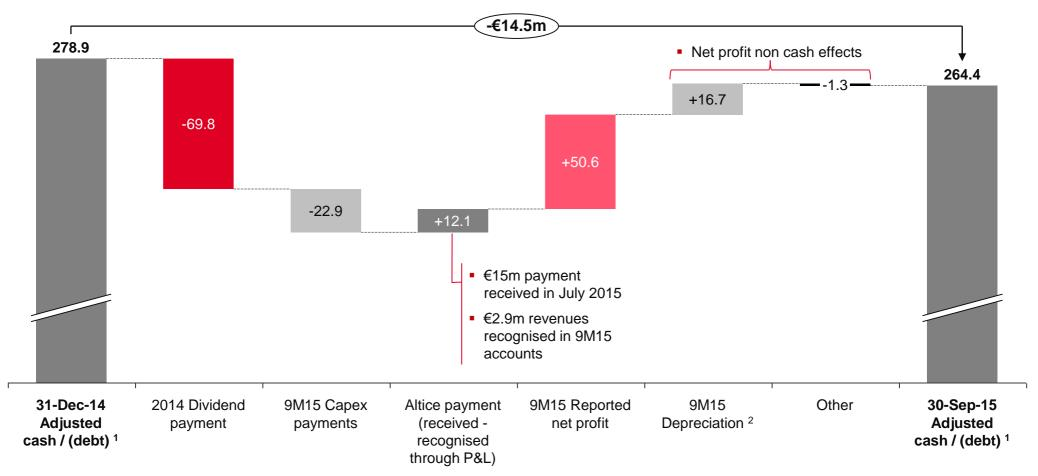
² Including -€0.7m change in the consolidation perimeter in 9M14.

Strong cash position maintained in a year of high investment



Adjusted cash at the end of the period ¹

€ million



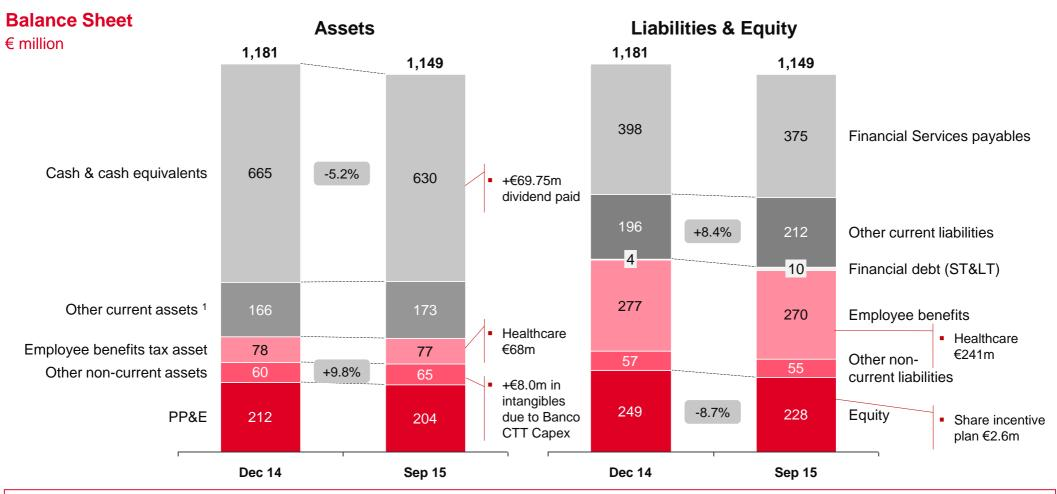
Cash position net of FS payables exceeds Employee benefits (net) by €58.7m

¹ Cash and cash equivalents excluding net Financial Services payables of €385.7m (Dec-14) and €365.7m (Sep-15).

² Depreciation, amortisation and impairments of investments.

The Balance Sheet reflects higher level of cash Capex





Net financial debt (cash) =ST< Debt of €9.9m + Net Financial Services payables of €365.7m - Cash and cash equivalents of €630.1m = €(254.5)m

• Net debt (cash) = Employee benefits of €269.8m + Share incentive plan of €2.6m - Employee benefits tax asset of €76.7m - Net cash of €254.5m = €(58.7)m

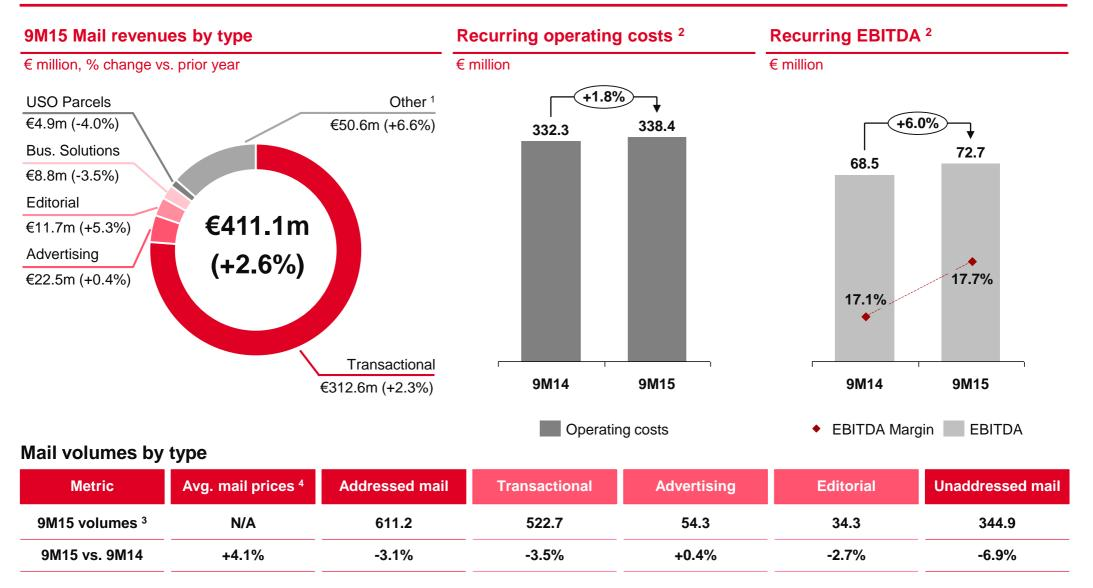
Strong liquidity position: Current assets / Current liabilities = 130%

Solid net cash and liquidity position maintained

¹ Including Financial Services receivables of €12.4m and €8.8m as at Dec-14 and Sep-15, respectively.

Mail benefits from lower than expected addressed mail volumes decline





¹ Including €2.1m of revenues billed to CTT Expresso (result of network integration) and €1.0m of Altice / PT Portugal contract revenues in 9M15.

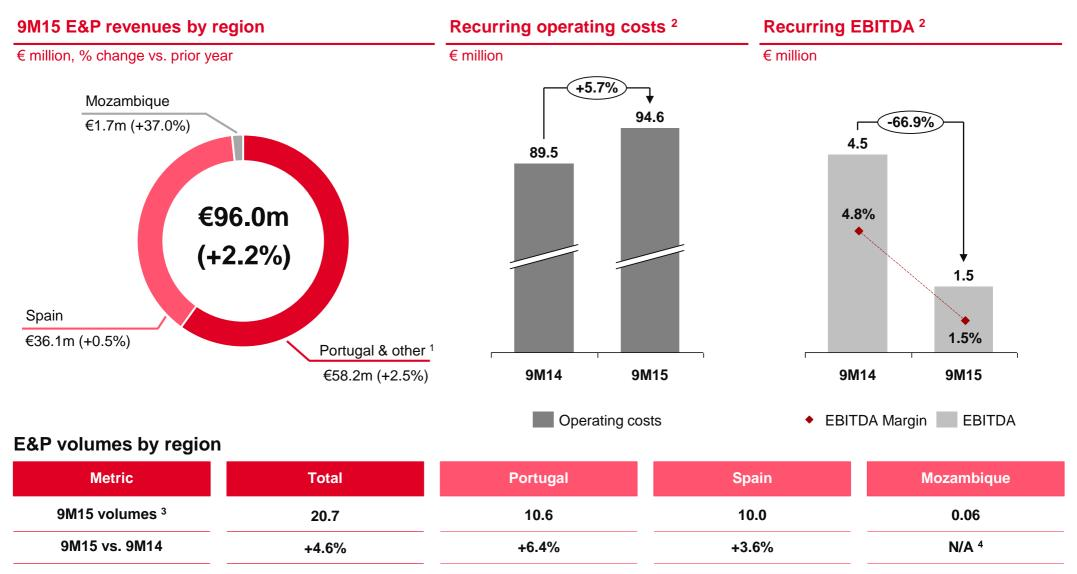
² Excluding amortisation, depreciation, provisions, impairment losses & non-recurring costs. Including variable remuneration as recurring op. costs in the 9M15 accounts.

³ Million items.

⁴ USO, excluding international inbound mail.

Business units performance

2 Network integration process in Portugal still to have a relevant impact on E&P results



¹ Including internal and other revenues, and internal transactions with Spain and Mozambique. Including €1.0m of Altice / PT Portugal contract revenues in 9M15.

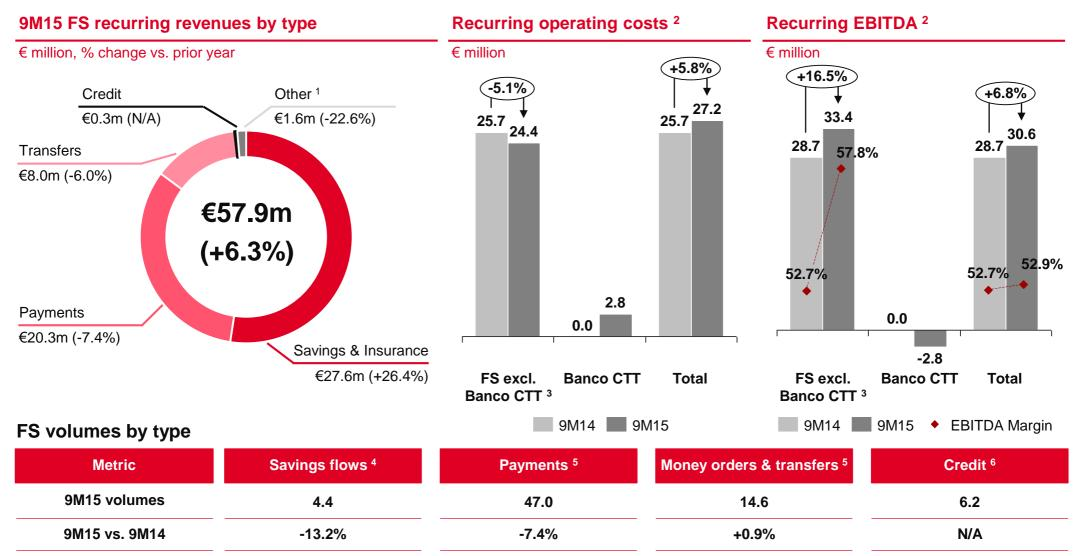
² Excluding amortisation, depreciation, provisions, impairment losses & non-recurring costs. The increase is mainly due to the increase in transportation costs in Spain (+€3.2m) and the increase in Staff costs in Portugal (+€1.5m).

³ Million items.

⁴ Change in methodology, comparison to 2014 not meaningful.

3 Strong revenues growth allows FS to absorb the Banco CTT recurring op. costs





¹ Includes €1.0m of Altice / PT Portugal contract revenues in 9M15.

² Excluding amortisation, depreciation, provisions, impairment losses & non-recurring costs, and including €2.8m Banco CTT recurring op. costs.

³ Excluding Banco CTT recurring operating costs: €2.8m in 9M15.

⁴ € billion, amount of savings and insurance products placements and redemptions. The 9M15 figures include €3.6bn of placements and €0.8bn of redemptions.

⁵ Million operations; ⁶ € million, new credit production, including consumer credit & credit cards.

Non-recurring items affecting the results



€ million

	9M14	9M15	Δ
Reported EBITDA	101.6	97.4	-4.2
Non-recurring items affecting EBITDA	0.1	7.4	7.3
Revenues	-3.0	0.0	3.0
Staff costs	1.1	1.2	0.1
ES&S & other op. costs	1.9	6.1	4.2
Recurring EBITDA	101.7	104.8	3.1

€3.0m non-recurring FS revenues in 9M14 (Cetelem)

€1.9m provision for Tourline HR optimisation (6-month payback) and other items

€4.8m Postal Bank project set-up costs

Reported EBIT	81.9	79.8	-2.1
Non-recurring costs affecting only EBIT	3.0	0.4	-2.6
Provisions (net movement)	0.4	-0.1	-0.4
Labour contingencies	-0.5	-0.6	-0.1
Onerous contracts ¹	0.8	0.5	-0.4
Impairment of investments	-0.1	-0.3	-0.3
Restructuring for network optimisation	2.7	0.8	-1.9
Non-recurring items affecting EBITDA & EBIT	3.1	7.7	4.7
Recurring EBIT	84.9	87.5	2.6

¹ Rents from vacant / non-operational real estate with long-term leases (present value of future rents).



Financial performance – Postal Bank project impact

	Includin	ig Postal Bank pr	oject ¹		Excluding Postal Bank project		
€ million	9M14 CTT	9M15 CTT	Δ %	9M15 Postal Bank proj. ²	9M15 CTT	Δ %	
Reported revenues	530.9	538.1	+1.3%	0.0	538.1	+1.3%	
Reported operating costs ³	429.3	440.7	+2.6%	7.6	433.1	+0.9%	
Staff costs	239.1	249.0	+4.1%	1.1	247.9	+3.7%	
ES&S costs	172.3	170.7	-0.9%	6.5	164.2	-4.7%	
Other op. costs	18.0	20.9	+16.6%	0.0	20.9	+16.6%	
Reported EBITDA ³	101.6	97.4	-4.1%	-7.6	105.0	3.3%	
Non-recurring revenues & costs	0.1	7.4	N/A	4.8	2.6	N/A	
Non-recurring revenues	-3.0	0.0	N/A	0.0	0.0	N/A	
Non-recurring costs	3.1	7.4	N/A	4.8	2.6	-16.5%	
Recurring EBITDA ⁴	101.7	104.8	+3.0%	-2.8	107.6	+5.8%	
Сарех	5.1	15.5	N/A	8.9	6.6	+30.8%	

¹ Postal Bank project without impact in 2014.

² Postal Bank project operating costs booked in the Financial Services business unit.

³ Excluding depreciation, amortisation, provisions and impairments.

⁴ Excluding depreciation, amortisation, provisions, impairments and non-recurring costs.